Optimization of Energy and Spectral Efficiency for SM Based MIMO Systems

B.Ashok Raj¹, B. Anil Kumar², Savadam Balaji³

¹ P.G Student, Dept of ECE, Mallareddy Institute of Engineering and Technology, Hyd, TS, India.
² Professor, Dept of ECE, Mallareddy Institute of Engineering and Technology, Hyd, TS, India.
³ Associate Professor, Dept of ECE, Mallareddy Institute of Engineering and Technology, Hyd, TS, India.

Abstract—In this paper, testimonial to enhance the network estimate precision in an OFDM system, network state info is needed for signal discovery at receiver as well as its precision impacts the general efficiency of the system as well as it is important to boost the network estimate for even more trustworthy interactions. A multiple-inputmultiple-output (MIMO) interaction system integrated with the orthogonal regularity department multiplexing (OFDM) inflection strategy can attain dependable high information price transmission over broadband wireless networks. The efficiency of MIMO-OFDM is examined on the basis of Bit Error Rate (BER). The paper is focused on assessing the BER efficiency of the MIMO-OFDM system for Pilot Based Channel together with an excitement network. We reveal that in the MIMO-OFDM system for Pilot Based Channel Estimation BER lowers, as the signal to sound proportion rises. Simulation outcomes reveal that the suggested estimator has the ability to lower the BER successfully at high SNR's as well as has a reduced computational intricacy.

1. INTRODUCTION

Wireless interaction, as the name recommends is cordless means of sending info from one area to an additional, is changing the majority of the wired transmission these days globe. Research study in the area of cordless interaction is still a warm subject to uncover brand-new opportunities [1] The objective of every study in this subject is to discover a lot more reliable interaction techniques. Wireless interaction aided the individual to relocate easily without stressing over transfer of information. It drastically transformed the idea of info transfer in houses as well as in workplaces. A few of the crucial benefits obtained by cordless interaction are [2]:

1. Effectiveness Increase- It enhanced interactions that bring about quicker move of details with in services and also in between companions/ clients.

2. Constantly within-- There is no requirement to bring wires or adaptors in order to access some information in your workplace or residence.

3. Greater versatility as well as flexibility for individuals-- Workers in a workplace do not require to rest on devoted PCs. They can be wirelessly networked with each other.

4. Lowered expenses-- Compared to wired interaction, cordless systems are typically less costly to utilize, very easy to set up as well as preserve.

The OFDM (Orthogonal Frequency Division Multiplexing) is coming to be a preferred multicarrier

inflection strategy for transmission of signals over cordless networks. OFDM splits the high-rate stream right into identical reduced price information and also for this reason lengthens the sign period, hence assisting to remove Inter Symbol Interference (ISI). It additionally enables the data transfer of subcarriers to overlap without Inter Carrier Interference (ICI) as long as the regulated providers are orthogonal. MIMO-OFDM (several input numerous outcome orthogonal regularity department multiplexing), a brand-new cordless broadband innovation, has actually obtained excellent appeal for its ability of high price transmission as well as its toughness versus multi-path fading as well as various other network problems. The setup of numerous antennas at the change end and also function outcome rise in the variety gain refers the high quality of signal as well as multiplexing gain refers the bandwidth.

2. MIMO- OFDM SYSTEM

In this paper, we think about a MIMO-OFDM-IM system geared up with Nt transfer and also Nr obtain antennas. The block representation of the MIMO-OFDM-IM transmitter is portrayed in Fig. 1. Each M IMO-OFDM-IM structure is included an overall variety of mNt inbound information little bits. These little bits are split right into Nt teams for Nt transfer antennas, each of which includes m little bits for the generation of an OFDM-IM block to be transferred from a send

antenna. These m little bits are additional split right into G subgroups, each of which contains p little bits, i.e., m = General practitioner. Thinking NF readily available subcarriers of each block, each subgroup is after that made use of to create an OFDM-IM subblock including N = NF/G subcarriers.

Unlike timeless OFDM, which maps all information little bits to the constellation factors for all subcarriers, OFDM-IM divides p little bits of each subblock right into 2 components for various objectives: the initial get rid of p1 = blog2 N K c little bits are made use of to choose K act subcarriers, while the staying N – K subcarriers are readied to be still; 1 the 2nd get rid of p2 = K log2 M little bits is mapped right into K regulated icons for the K energetic subcarriers through M-ary inflection. The mapping in between the p1 little bits as well as the subcarrier mix patterns can be applied by utilizing a look-up table or the combinatorial technique [26] Take into consideration the g-th $(1 \le g \le G)$ OFDM-IM subblock at the t-th $(1 \le t \le Nt)$ transfer antenna. Appropriately, the outcome of the initial component needs to be the indices of K energetic subcarriers, which are provided by the complying with collection:

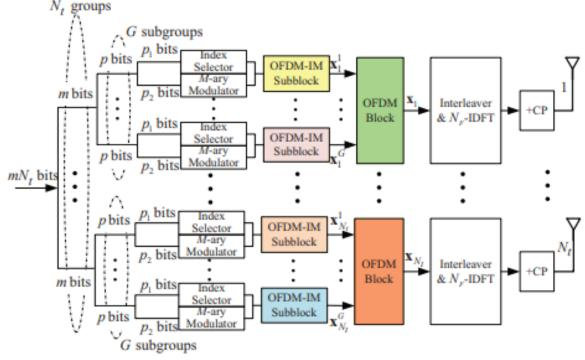


Fig. 1. Block diagram of MIMO-OFDM-IM transmitter.

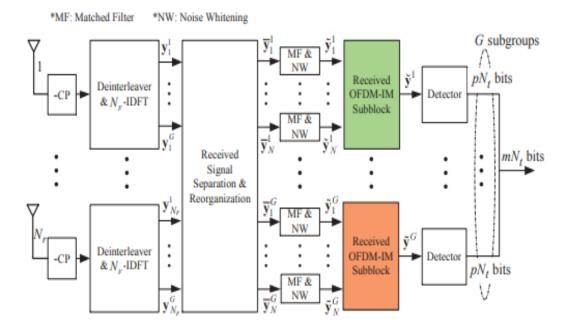


Fig. 2. Block diagram of MIMO-OFDM-IM receiver.

Where j g t (k) \in 1, ..., N for k = 1, ..., K, as well as the aspects of J g t are arranged in a rising order, i.e., j g t (1) < j g t (2) < - - < jg t (K). The outcome of the 2nd component ought to be K regulated icons $n \in J g t$, where s g t (n) is attracted from a complicated alphabet S[~] with $|S|^{~} = M$ and also we think that E|s g t(n)|2 = 1for the normalization of signal constellation. Consequently, the g-th OFDM-IM subblock component at the t-th send antenna can be shared as x g t = [x g t (1)]x g t (2) - - - x g t (N)] T, where From above, it is clear that each subblock of the MIMOOFDM-IM includes a set variety of energetic subcarriers, whose placements lug details via the subcarrier indices. After producing all OFDM-IM subblocks, each OFDM-IM block is developed by concatenating G OFDM-IM subblocks in each branch of the transmitter, which is represented by xt = h x 1 t T x 2 t T - - x G t T iT, [xt(1) xt(2) - - - x G t T iT]xt(NF)] T, where $1 \le t \le Nt$. To completely gain from the regularity careful fading, a $G \times N$ block interleaver is utilized in each branch of the transmitter. Prior to transmission, each OFDMIM block is initial changed right into the time-domain signal block by utilizing an NF -factor inverted distinct Fourier change (IDFT), and after that added with a CP of size Ncp, which is longer than the optimum hold-up spread of the network.

We take into consideration MIMO-- OFDM systems with 2 send antennas as well as 2 obtain antennas. The overall variety of subcarriers is N. Basically, the MIMO-OFDM transmitter has Nt parallel transmission courses which are really comparable to the solitary antenna OFDM system, each branch carrying out the serial-to-parallel conversion, pilot insertion, Npoint IDFT as well as cyclic expansion prior to the last TX signals are up-converted to RF as well as transferred. It deserves keeping in mind that the network encoder and also the electronic inflection, in some spatial multiplexing systems, can likewise be done per branch, where the regulated signals are after that spacetime coded utilizing the Alamouti formula [3] prior to transferring from several antennas [4] not always applied collectively over all the Ntbranches. Consequently, at the receiver, the CP is gotten rid of as well as N-point DFT is done per receiver branch. Succeeding the DFT block, the guard period, which is picked to be more than the hold-up spread and also includes the cyclically prolonged component of the OFDM sign for getting rid of inter-carrier disturbance, is placed to stay clear of inter-symbol disturbance. Next off, the transmitted sign per TX antenna is integrated and also outputted for the succeeding procedures like electronic demodulation and also decoding. Lastly all the input binary information are recuperated with particular BER.

3. ADVANTAGES OF MIMO OFDM

MIMO OFDM has a number of benefits that make it a feasible choice for CDMA and also various other future cordless innovations. A few of the major benefits are reviewed listed below.

3.1. Multipath Delay Spread Tolerance OFDM is unsusceptible to multi-path hold-up spread, which creates ISI in cordless networks. Making the icon period bigger minimizes the impact of hold-up spread. It is done by transforming high price information signal right into reduced price information signal. ISI is removed by the intro of guard time.

3.2. Resistance to Frequency Selective Fading Channels For solitary service provider inflection strategies, complicated equalization methods are called for if network enforces regularity discerning fading, while in OFDM the transmission capacity is divided in lots of orthogonal slim level fading subcarriers. Thus it can be thought that the subcarriers experience level fading just, though the network gain/phase connected with the subcarriers might differ. In the receiver, each subcarrier simply requires to be heavy according to the network gain/phase run into by it. Also if some subcarriers are totally shed as a result of fading, the customer information can be recouped by correct coding as well as interleaving at the transmitter.

3.3 Efficient Modulation and also Demodulation Modulation and also demodulation of the sub-carriers is done making use of IFFT and also FFT approaches specifically, which are computationally effective. The inflection and also demodulation in electronic domain name prevents the demand of high regularity steady oscillators.

4. SIMULATION RESULTS

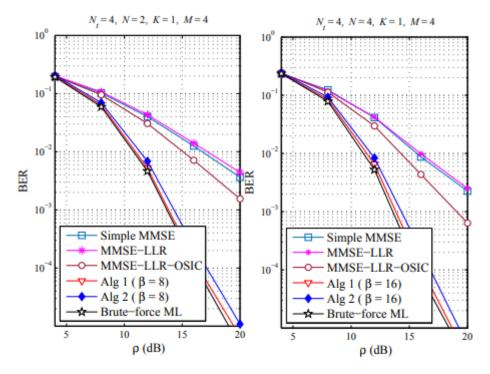


Fig. 3. BER performance comparison of different detection algorithms for MIMO-OFDM-IM with Nt = 4, K = 1, and QPSK modulation

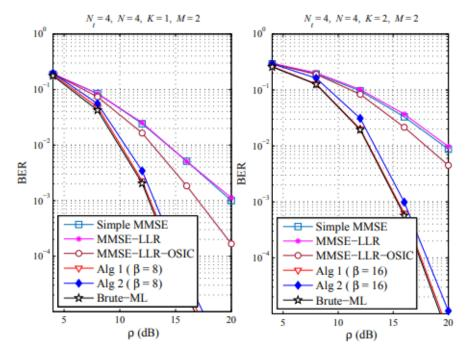


Fig. 4. BER performance comparison of different detection algorithms for MIMO-OFDM-IM with Nt = 4, N = 4, and BPSK.

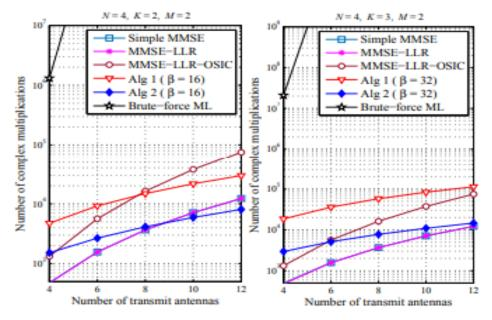
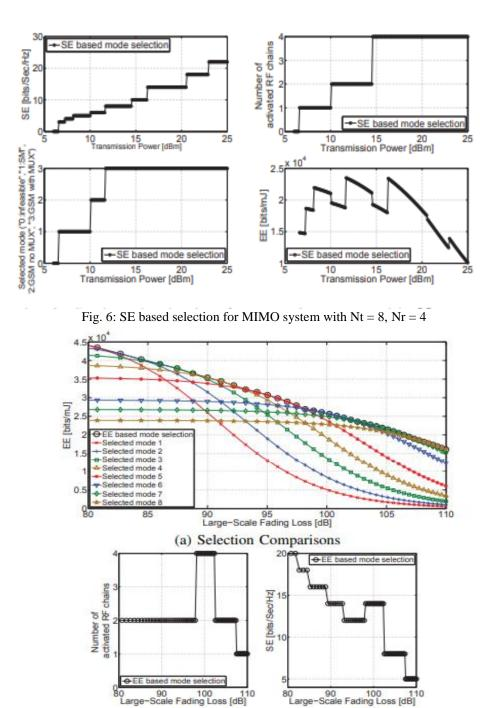


Fig. 5. Complexity comparison of different detection algorithms for MIMOOFDM-IM with N = 4, and BPSK modulation.



(b) Selection Behaviors

Fig. 7: EE based selection for MIMO systems with Nt = 8, Nr = 4

In Fig. 4, the BER efficiency of various discovery formulas is contrasted for the MIMO-OFDM-IM system

with N = 4, K = 4, as well as BPSK inflection. From Fig. 8, we observe that the subcarrier-wise detector

Available online at www.ijrat.org

likewise has the possible to attain nearly the very same efficiency as the subblock smart one for this arrangement. This can be recognized given that both suggested detectors can come close to the optimum efficiency when the variety of bits is huge sufficient (e.g., $\beta = 32$). For that reason, the deterministic SMC assisted detectors have the ability to offer an adaptable compromise in between the computational intricacy and also the mistake efficiency by changing the variety of fragments. Fig. 5 reveals the BER contrast outcomes of various discovery formulas for the MIMO-OFDM-IM system with Nt = 4, N = 4, as well as K = 3. It still can be observed that when the variety of bits is big sufficient, the subcarrier smart detector accomplishes virtually the exact same efficiency as the subblock-wise one for various inflection orders. In addition, the efficiency of all detectors breaks down with the rise of the inflection orders. Particularly, the efficiency gain of the MMSE-LLR-OSIC detector over the MMSE-LLR one is smaller sized with greater inflection orders.

5. CONCLUSION

Outcomes evaluation reveals that the visibility of Pilot network estimate really crucial duty in enhancing the BER efficiency of the MIMO-OFDM system. The efficiency of the system improved to a substantial degree on the appropriate worth of Pilot network evaluation in addition to appropriate inflection method. Nevertheless, there is the more opportunity of boosting the BER efficiency by establishing brand-new innovation to make up for ISI result, as the Pilot network insertion impacts system performance because of raised expenses.

REFERENCES

- [1] B. Muquet, Z. Wang, G. B.Giannakis, M. DeCourville, as well as P. Duhamel," Cyclic prefixing or absolutely no extra padding for cordless multicarrier transmissions?" IEEE Trans. Commun., vol. 50, no. 12, pp. 2136-- 2148, Dec. 2002.
- [2] L. Hanzo, M. Munster, B. J. Choi, and also T.Keller, OFDM as well as MC-CDMA f or Broadband Multi-User Communications, WLANs, and also Broadcasting. Chichester, U.K.: Wiley, 2003.
- [3] J. Armstrong, "Analysis of brand-new as well as existing techniques of lowering intercarrier disturbance because of service provider regularity balanced out in OFDM," IEEE Trans.Commun., vol. 47, no. 3, pp. 365-- 369, Mar. 1999.

- [4] B. Li et al., "MIMO-OFDM for high-rate undersea acoustic interactions," IEEE J.Ocean. Eng., vol. 34, no. 4, pp. 634-- 644, Oct. 2009.
- [5] D. Du, J. Wang, J. Wang, and also K. Gong," Orthogonal series layout as well as application for numerous accessibility of TDS-OFDM system," in Proc. Cross-Strait Tri-Region. Radio Sci. Wireless Technol. Conf., Tianjin, China, 2009, pp. 1-- 5.
- [6] Y.-S. Choi, P. J. Volts, as well as F. A. Cassara, "On network evaluation and also discovery for multicarrier signals in quick and also careful Rayleigh fading networks," IEEE Trans. Commun., vol. 49, no. 8, pp. 1375-- 1387, Aug. 2001.
- [7] A. Stamoulis, S. N. Diggavi, and also N. AlDhahir," Intercarrier disturbance in MIMO OFDM," IEEE Trans. Signal Process., vol. 50, no. 10, pp. 2451--2464, Oct. 2002.
- [8] W. G. Jeon, K. H. Chang, as well as Y. S. Cho, "An Equalization strategy for orthogonal regularity department multiplexing systems in time-invariant network", IEEE Trans.comm.,vol.no.1,pp.27-32, Jan. 1999.
- [9] J. Fu, C.-Y. Frying pan, Z.-X. Yang, and also L. Yang, "Low-complexity equalization for TDS-OFDM systems over two times as careful networks," IEEETrans. Broadcast., vol. 51, no. 3, pp. 401-- 407, Sep. 2005.
- [10] J. Hao, J. Wang, and also Y. Wu, "A brand-new equalizer in doubly-selective networks for TDS-OFDM," IEEE Trans. Broadcast., vol. 61, no. 1, pp. 91-- 97, Mar. 2015.

ABOUT AUTHORS:



Shri B.Ashok Raj is studying M.Tech (Wireless & Mobile Communication) at Mallareddy Institute of Engineering & Technology (MRIET), Hyderabad.



Shri B. ANIL KUMAR, M.Tech working as Assistant professor, in the **Department of Electronics and communication**, **Mallareddy Institute of Engineering and Technology, Hyderabad**. He studied **B.Tech** in **Electronics and Communications Engineering** from JNTU college of Engineering, JNTUH, Hyderabad, Telangana and **M.Tech** in **VLSI SYSTEM DESIGN From Aurora college of engineering**, JNTUH, Hyderabad, Telangana.



Shri Dr. SAVADAM BALAJI Ph.D working as Professor & HOD in the Department of Electronics and communication , Mallareddy Institute of Engineering and Technology, Hyderabad. He studied B.E in Electronics and Communications Engineering from Andhra University, Visakhapatnam, Andhra Pradesh, M.E in Digital Systems from Osmania University, Hyderabad, Telangana and Ph.D in Electronics and Communications Engineering from K.L. University, Vijayawada, Andhra Pradesh.